NEW MOON MODULAR









WHY REDMAN ?

FLEXIBILITY QUALITY VARIETY SATISFACTION

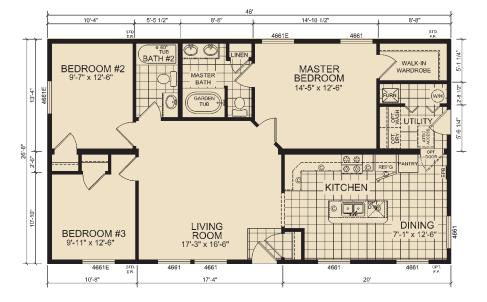
We build a full complement of sizes. We offer homes from 1300 sq. ft. to 2280 sq. ft., all with innovative and spacious designs.

Our standards list is very extensive and each base price already includes many standards that would be an additional cost from other manufacturers.

We offer an options list that is also quite thorough. Our flexibility gives you a very wide variety of choices when it comes to your home.

Customer satisfaction is always a top priority. We strive to make sure our customers are satisfied homeowners.





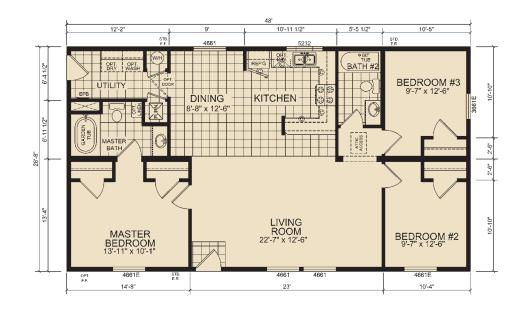




OPTIONAL BASEMENT

THE DAYTONA

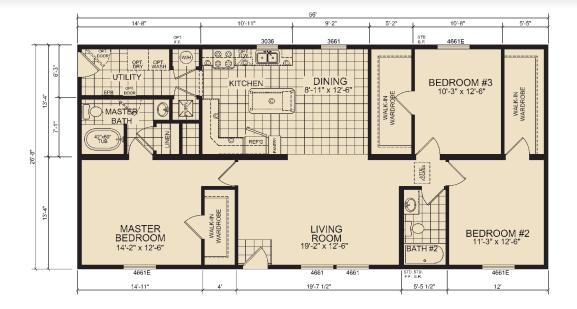
RNM 4813 | 28'x48' | 3 Bed, 2 Bath | 1280 sq. ft.





THE VIRGINIA

RNM 5633 | 28'x56' | 3 Bed, 2 Bath | 1493 sq. ft.





OPTIONAL WALK-IN PANTRY w/ BASEMENT



OPTIONAL WALK-IN PANTRY





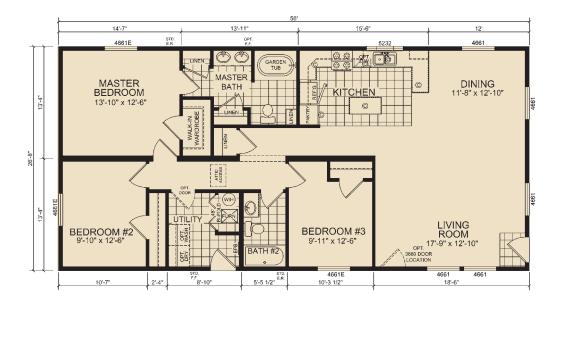
OPTIONAL 4th BEDROOM w/ BASEMENT



OPTIONAL BASEMENT



THE NEWPOR





RNM 5631 | 28'x56' | 3 Bed. 2 Bath | 1493 sq. ft.



5



THE MALIBU

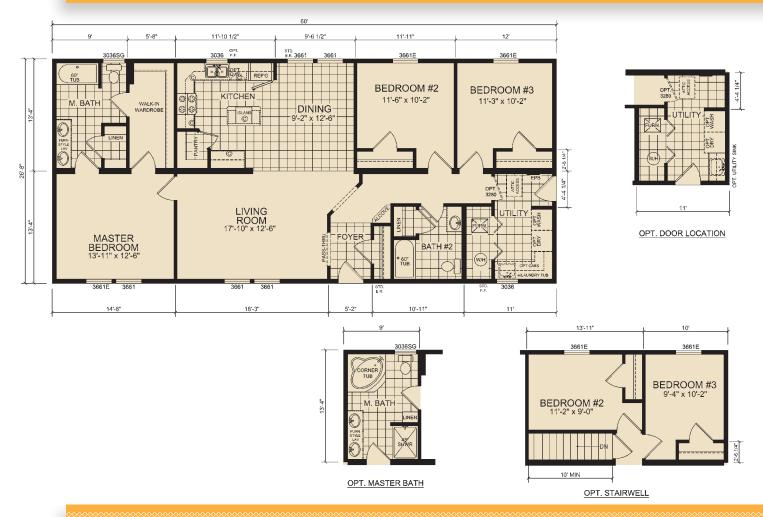
RNM 6035 | 28'x60' | 3 Bed, 2 Bath | 1600 sq. ft.





THE MYRTLE

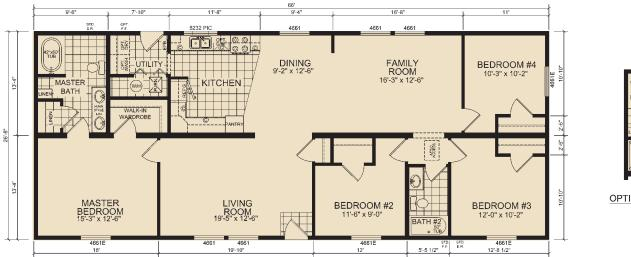
RNM 6033 | 28'x60' | 3 Bed, 2 Bath | 1600 sq. ft.



THE OCEANSIDE

RNM 6031 | 28'x60' | 3 Bed, 2 Bath | 1493 sq. ft.



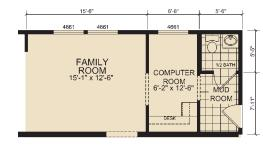




OPTIONAL MASTER BATH







OPTIONAL MUD ROOM



OPTIONAL KITCHEN



OPTIONAL ULTIMATE KITCHEN

10'-4"

0

KITCHEN

Ŀ



THE SOUTH BEACH RNM 6009 | 30' x 60' | 3 Bed, 2 Bath | 1800 sq. ft.







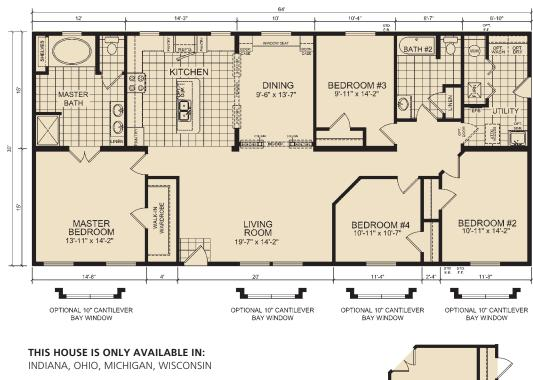
OPTIONAL MASTER BATH





THE INDIAN

RNM 6401 | 30'x64' | 3 Bed, 2 Bath | 1920 sq. ft.





OPTIONAL BASEMENT



OPTIONAL ULTIMATE KITCHEN



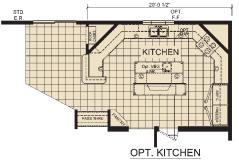




THE DAKOTA

RNM 6815 | 30'x68' | 3 Bed, 2 Bath | 2040 sq. ft.





REDMAN A HOMES.







THE SILVER

RNM 6801 | 30'x68' | 3 Bed, 2 Bath | 2040 sq. ft.







THE APOLLO

RNM 7201 | 30'x72' | 3 Bed, 2 Bath | 2160 sq. ft.





OPTIONAL SUITE RETREAT

OPTIONAL MASTER BATH



OPTIONAL BASEMENT

NEW MOON MODULAR STANDARD FEATURES

FRAMES & FLOORS

Open-Web Joist Floor 19.2" O.C. 5/8" 4' x 8' OSB Floor Decking T&G Double 2" x 10" Rim Joist LVL Marriage Line Rim Joist Baseboard Registers w/6" Round Boots 16 oz. Simply Stated Carpet 5 lb. Rebond Carpet Pad Linoleum in Wet Areas & Foyer

EXTERIOR

2" x 6" Wall Studs / 16" O.C. R-19 Insulation 7/16" OSB Sheathing House Wrap Dutchlap 4" Vinyl Siding 15" Raised Panel Shutters - Doorside

CEILING & ROOF

8' Flat Ceilings w/Stomped Textured Finish 5/12 Roof Pitch w/Rafter Spacing 24" O.C. 7/12 Roof Pitch STD 30' Wide R-40 Cellulose Insulation 7/16" OSB Roof Sheathing 30 Yr. Fiberglass Dimensional Shingles 12" Vented Eaves White Alum Fascia Fully Vented Vinyl Soffit Roof Load Meets or Exceeds State Requirements

EXTERIOR DOORS & WINDOWS

Vinyl Single Hung, Low "E" w/Grids 36" x 80" White Seel 6 Panel w/Storm – Front Door 36" x 80" White Steel 6-Panel Fire Rated – Rear Door Brush Nickel Lockset / Deadbolt

INTERIOR WALLS & DOORS

2" x 4" 24" O.C. 2" x 6" Plumbing Walls 1/2" Drywall T/O Wood Tone 6 Panel Int. Doors ORB Round Knobs / 2 Mortised Hinges Metal Bi-Fold - VBP @ Furnace, Water Heater, 2 1/4" Ash Door & Window Casing 2 1/4" Ash Base Moulding Ash Door and Window Jamb Finished Ceiling Joint in Living Area 2 1/2" Ash Cove all Other Areas 2 1/4" Ash Base Moulding Flat Door Stop 2" x 4" 16" O.C. Marriage Wall

KITCHEN & BATH

30" Deluxe Electric Range 17 CF Over/Under Refer Stainless Steel Sink or Black w/ORB Pullout Sprayer Can Lights in Kitchen - VBP Ceramic Tile Between Range/Range Hood **Staggered Cabinets** 60" 1-Piece Fiberglass Oval Drop-In (VBP) 48" or 60" 1-Piece Fiberglass Shower or Tub/ Shower - VBP 60" 1-Piece Fiberglass Tub - Bath 2 **ORB** Metal Faucets Elongated China Commode White China Lavs Lighted Bath Vents - Eave Vent / Side Discharge 3 Arm ORB Light Fixture White Ceramic Tub/Shower Trim Trimmed Mirrors

ELECTRICAL

200 AMP Service w/30-40 Box 12-2 Copper T/O Wire for Dryer Smoke Detectors - All Bedrooms & LR GFI Recepts - Kitchen, Baths, (2) Exterior ORB Lantern at Front Door Exterior Light at Rear Door 1 Phone Jack is Standard

HEATING & PLUMBING

40 Gallon Electric Water Heater
Water Shut-Offs @ All Fixtures
PEX Water Lines
Schedule 40 PVC Drain / Vent Lines
(1) Frost Free Exterior Faucet w/Shut-Off Per Print
Plumb for Washer - Per Plan
Electric Furnace

CABINETRY

Hardwood Bonsai Cherry Flat Cabinet Doors 1/2" Cabinet End Panels Hidden Hinges Countertops - Hi Pressure Laminate w/Self Edge 4" Laminate Backsplash w/Matching Caulk 30" & 42" Overhead Cabinets -VBP Hardwood Stiles Cabinet Cove Trim Fluted Trim w/Top and Bottom Rosettes at Sink Drawers Over Doors - Kitchen Bank of Drawers - Kitchen 1/2" Adjustable Center Shelf ORB Cabinet Knobs Full Length Corner Cabs w/Glass, Fluted Trim, & Rosettes - VBP Valance Board at Kitchen Window Bottom Cabinet Trim Extendable Drawer Guides

ADDITIONAL

Full Length Drapes – LVR, FR, DR Decorative Rod in LVR, FR, DR Valances - All Else ORB Chandelier ORB Light Fixtures Wire Closet Shelving 2" PVC Mini Blinds T/O

*ORB = Oil Rubbed Bronze

NOTE: Patio Doors and Atrium Doors will no longer contain Grids.

Due to continuous product development and improvement, prices, specifications and material are subject to change without notice or obligation. Square footage and other dimensions are approximate. Included images are artist renderings and are not intended to be an accurate representation of the homes. Renderings and Floor Plans may be shown with optional features and / or third party additions that may not be available in all regions or situations. Exterior Renderings may include onsite builder built options not offered by Champion Home Builders, Inc.





Our strength is in our size. As a part of the Champion Family of Homebuilders, we offer our products at a much more competitive price. Collectively, we bring decades of knowledge and experience to building you that "special home," and the financial strength to deliver lasting value and peace of mind. Individually, we build homes designed for your hometown and your neighborhood - with the flexibility that makes it your own.





308 Sheridan Drive | Topeka, IN 46571 | T: 800-777-6637 | F: 260-593-2401